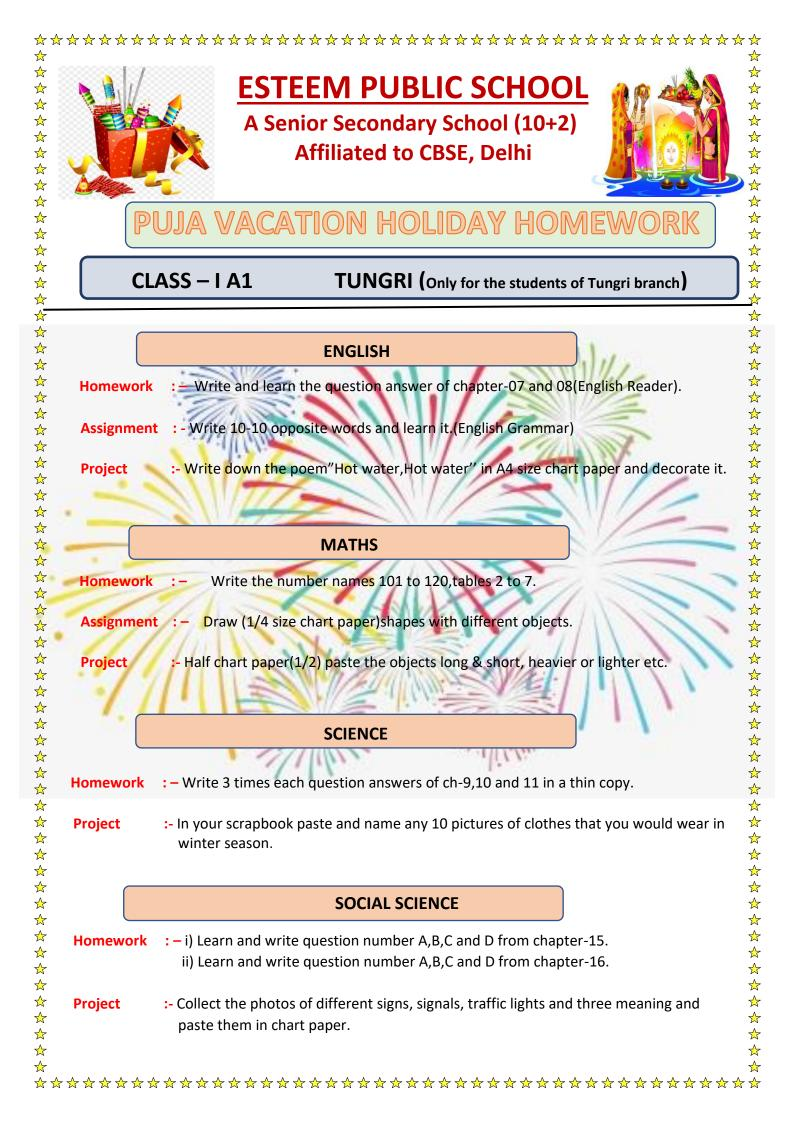
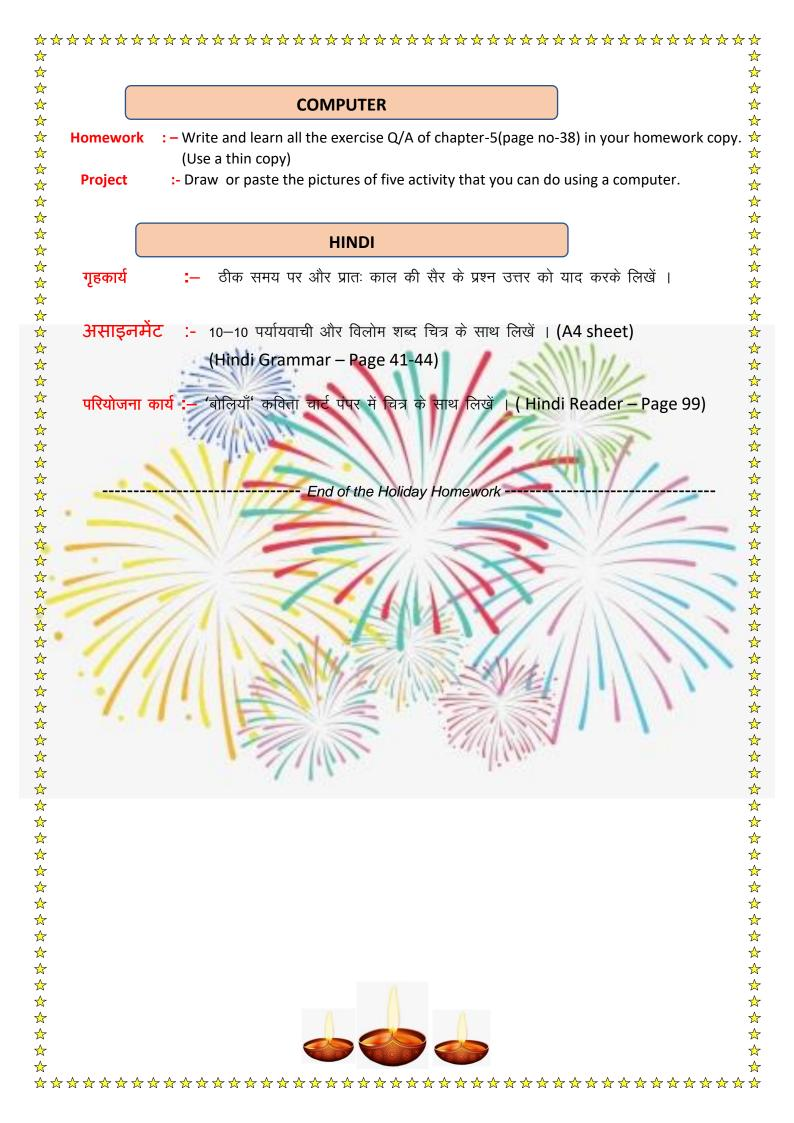
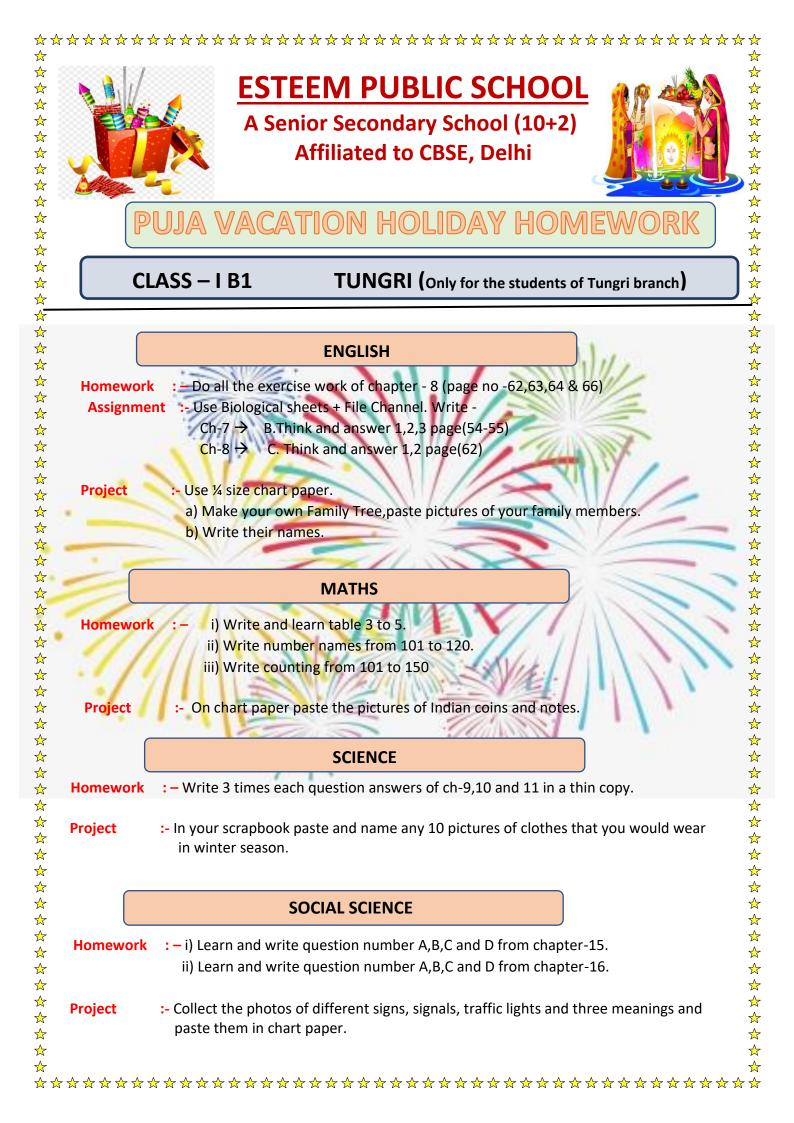
	**********************************	
	ESTEEM PUBLIC SCHOOL A Senior Secondary School (10+2) Affiliated to CBSE, Delhi	
☆ └──	SS – I A Chaliyama (Only for the students of Chaliyama branch)	
☆ ☆		
Assignment	ENGLISH : - Learn and write Q/ANS of Ch - 8 and 9 in English notebook. :- 1. On A <sub>4</sub> size paper write a poem 'HOT WATER ,HOT WATER'.	
☆ ☆ ☆ Project ☆	<ul> <li>2. On A₄ size paper do Q. no.13 from page no. 99.</li> <li>:- On A4 size paper draw six different types of leaves and write their names.</li> </ul>	
☆	MATHS	
Homework       : - Solve questions of worksheet 6,7 & 8.         Assignment       : - Prepare an assignment on addition and numbers         Project       :- Draw different 3D shapes.		
☆ /. (	SCIENCE	
<ul> <li>☆</li> <li>☆ Homework</li> <li>☆ Assignment</li> <li>☆</li> </ul>	<ul> <li>Learn and write Q/A of CH- 8 and CH- 9 in science notebook</li> <li>1. On A4 size paper draw sail boat</li> </ul>	
$\stackrel{\sim}{\star}$	2. On A4 size paper draw any two objects in which we store water in our home.	
A Project ☆ ☆ ☆	:- Make paper windmill toy using craft paper.	
☆ ☆	SOCIAL SCIENCE	
A A Homework	: - Write the question answer of chapter – 11 & chapter – 12 in a thin copy.	
A Project A A A	<ul> <li>Write any 10 good habits with one picture of it and Any 10 bad habits with one picture of it</li> <li>(on a chart paper).</li> </ul>	
☆ ☆ ☆	\ \ \ \ \ \ \ \ \ \ \ \ \ \ \ \ \ \ \ \	

	*****************************
	COMPUTER
Homework	: – Learn and write 'let us practice ' from Ch – 4 and 5 in Computer notebook.
	: – On A₄ size paper do activity of 'let us do' from page No. 28.
Project	- On A <sub>4</sub> size paper draw two pictures which can computer do or two pictures which computer
Troject	cannot do.
	HINDI
गृहकार्य :—	'मेरा विद्यालय' और 'पालतू जानवर कुता' पर निबंध लिखें और याद करें।
असाइनमेंट :-	कुछ संज्ञाओं के चित्र बनाएं और उसमें रंग भरे। ए,ऐ,ओ,औ की मात्रा वाले 10 शब्द लिखे और उन्हें याद करें।
परियोजना कार्य :	<ul> <li>'ठीक समय पर' कविता A4 साइज चार्ट पेपर पर लिखे और इससे संबंधित चित्र बनाएं। अथवा</li> </ul>
_	हिंदी वर्णमाला व्यंजन वृक्ष बनाएं।
	End of the Holiday Homework
1	







☆☆☆☆☆☆	*************************************
	COMPUTER
Homewor	k : – Learn and write all book work chapter 4 or 5(1 time).
Assignme	nt : – Make a chart and write five activities you can do using a computer in A4 sheet.
Project	:- Paste the picture of places and write names where computers are used(in chart paper).
	HINDI
गृहकार्य	:— ठीक समय पर , प्रातः काल की सैर और पौष्टिक भोजन के प्रश्न उत्तर को याद करके लिखें ।
असाइनमेंट	:- 10–10 पर्यायवाची और विलोम शब्द चित्र के साथ लिखें । (A4 sheet) (Hindi Grammar – Page 41-44)
परियोजना व	गर्य :— बोलियाँ कविता चार्ट पंपर में चित्र के साथ लिखें । ( Hindi Reader – Page 99)
· <u> </u>	End of the Holiday Homework
1	
1	
☆☆☆☆☆↓	*****************